

# F200 - F400 - F600 Series

AC, DC and AC+DC TRMS Clamp Multimeters



- Currents: 2,000 A AC / 3,000 A DC
- Voltages: 1200 VAC / 1700 VDC
- Clamping diameter: 60 mm
- Large 10,000-count display
- Automatic AC / DC detection

- Min, Max, Peak
- RELative and Differential measurements
- Power values
- THD & Harmonics















### For professional use

• For an electrician, a clamp multimeter is the ideal tool for any work in the field.

It is simple to use and groups all the necessary functions in a single, compact solution.

• The F200 Series meets the requirements of self-employed electricians and SMIs/SMEs in the electrical sector.

- For medium and high power values, the F400 and F600 Series provides maximum protection and safety whatever the measuring conditions and the type of installation.
- With its large clamping diameter and current measurements up to 3,000 A, the F600 Series is ideal for distribution and transmission of low-voltage electrical energy.

### Safe and rugged

1,000 V CAT IV / 1,500 V CAT III, an unprecedented level of safety for clamp multimeters!

For users, that means the assurance of working in total safety and in compliance with the applicable standards.

The IP54 ingress protection protects the instrument against dust, in particular, thus guaranteeing its safety level over time. The mechanical design of these clamps means they can pass the standard test for falls from a height of 2 metres.

### **Performance**

All the clamps in the F200, F400 and F600 Series benefit from a fast 12-bit TRMS digital acquisition system offering high measurement accuracy.

Thanks to their large bandwidth and high crest factor, these clamps provide accurate measurements whatever the signal type.

### **Ergonomics**

The entire range is designed for one-handed use, even when wearing safety gloves.

For maximum efficiency, each measurement corresponds to a specific switch position.

The «1 key, 1 function» concept makes it even easier to use. In addition, all the clamps are equipped with automatic detection of the type of signal (AC or DC) on currents, voltages and power values.



Various clamping diameters up to 60 mm are available for more comfortable measurements.

The rotary switch is fitted with moulding for excellent handling even when wearing safety gloves.

Equipped with a shockproof protective band, the casing of these clamp multimeters also offers excellent resistance to falls.

Very comfortable to read thanks to the backlit LCD display offering contrasts and a viewing angle unprecedented in this range of instruments (up to 10,000 counts).



All the clamp multimeters are equipped with automatic AC/DC detection.



Single function per key, whatever the mode.



Category IV up to 1,000 V for greater safety.

# Choose your clamp multimeter

A clamp multimeter offering to meet all the needs of professionals.

### 1/ MEASUREMENT RANGE

### 3 families for 3 measurement ranges

- The F200 Series for currents up to 600 AAC / 900 ADC
- The F400 Series for medium currents up to 1,000 AAC / 1,500 ADC
- The F600 Series for high currents up to 2,000 AAC / 3,000 ADC

### 2/ TYPE OF CURRENT & FUNCTIONS

Each Series comprises 3 or 4 models.

The last digit of each clamp's name corresponds to different applications and levels of expertise.

**F200** 600 A<sub>AC</sub> / 900 A<sub>DC</sub>

**F400** 1,000 A<sub>AC</sub> / 1,500 A<sub>DC</sub> **F600** 2,000 A<sub>AC</sub> / 3,000 A<sub>DC</sub>

Voltage up to 1,000 V

Voltage up to 1,200 VAC / 1,500 VDC (1)

Resistance + audible continuity



True In Rush

F200

F402

"Alternating Current" applications

Essential for installations and equipment powered by the mains.



 $^{(1)}$  Except for F407 / F607 models: 1,000 VAC/DC

(2) Except for F205

F203

F404

F604

"Alternating or Direct "Current" applications

DC current Temperature Adapter function ΔREL F205

F406

F606

"Mixed AC+DC" + inspection and maintenance applications

Power values Phase rotation THD(2) ΔREL Min/Max/Peak F407

F607

"Mixed AC+DC" + Analysis and expertise

Power values Harmonics Ripple Recording PC software



### **Adapter function**

This helps to boost the instrument's possibilities by using measuring sensors (light meter, I/R temperature, tachometer, etc.) with voltage output (AC or DC). A clever system allows users to read the quantity measured directly.



### Phase rotation

To determine the phase order, the use of a 2-wire measuring system with a microprocessor frees users from the constraints and faults encountered with instruments based on resistive or capacitive technology, when using protective accessories (gloves, mat, etc.) or an isolating transformer.



### Ripple

The Ripple is a parameter which can be used to quantify the quality of the smoothing in the case of currents which are rectified and then smoothed. The lower the ripple, the more effective the smoothing. In the case of a switching power supply, the voltage supplied includes residual ripple, particularly at high frequency. This ripple is harmful for electronic equipment and should be kept to a minimum.

# The quality of a TRMS measurement, whatever the nature of the signal

# A range equipped with unprecedented functions for analysis and troubleshooting.



# TRMS versions of Min and Max!

The Min and Max measurements are TRMS values calculated over a duration of up to 100 ms. These values are particularly useful for sizing an installation, the diameter of a supply cable, thermal protection, etc.



### Peak+ and Peak-

Calculated over a duration of 1 ms, the Peak+ and Peak- values can be used to characterize the distortions affecting the signal measured. For example, they may reveal variations or even dysfunction in the installation's behaviour.



### **THD and Harmonics**

When troubleshooting the causes of dysfunction, knowledge of the signal's distortion, globally (THDr or THDf) or frequentially (harmonic analysis), helps to precisely target the corrective solution required: filtering solution, oversizing, etc. Harmonic analysis also contributes to the prevention of fire risks.



# ΔREL, for a quick assessment

Comparison with a reference quantity is a quick method for assessment and analysis. The variations of a signal can be measured as a differential value or a relative value. Expressed in the unit of the quantity measured, the differential value gives the difference between the stored reference value and the measured value, while the relative value gives a proportion, expressed in %, between this difference and the value of reference. The AREL function can be applied to any type of measurement and can be used jointly with the Min, Max and Peak functions.

### True In Rush

### **CHAUVIN ARNOUX INNOVATION**

The True In Rush function offers a response to the following issues:

- undersizing of the electrical conductors leading to heating, premature ageing of the insulants, potentially causing short-circuits or fires of electrical origin.
- untimely tripping of the thermal protective systems causing malfunctions, faults or lost productivity

Because the True In Rush function is more than just a means of measuring the inrush current when a motor starts up, as it also allows analysis of the overcurrents at any point in an electrical installation in operation.

Present on all the models in the F200, F400 and F600 Series, the True Mass function adapts its algorithm to suit the nature and level of the current present in the installation to enable the capture of the expected overcurrent.

The True In Rush function can be used to check that electrical installations are correctly sized in terms of both the conductors used and the protective systems implemented to reduce the risks.

The True In Rush function contributes to safety, maintenance and optimization of the operating costs of electrical installations.

# F200 SERIES

	F200 Series
Ø Clamping diameter	34 mm
Currents	600 A <sub>AC or AC+DC</sub> 900 A <sub>DC</sub>
Operating range	600 V CAT IV 1,000 V CAT III

The F200 clamps are ideal for Low Voltage applications involving low or medium power values: maintenance of tertiary or industrial installations and machine fleets, troubleshooting and/or sizing of the electricity supply, commissioning of air-conditioning & heating systems, work on electrical vehicles, etc.



Display resolution         6,000 cts         6,000 cts         6,000 cts           Measurements displayed         x 1         x 1         x 1           Display backlighting         •         •         •           Acquisition method         TRMS         TRMS         TRMS           Automatic AC/DC detection         •         •         •           AC         •         •         •           AC         •         •         •           AC+DC         •         •         •           V         DC         •         •         •           AC+DC         •         •         •           Hz         •         •         •	3
Measurements displayed x1 x1 x1  Display backlighting •  Acquisition method TRMS TRMS  Automatic AC/DC detection •  AC A DC AC+DC  AC+DC  Hz	ts
Acquisition method         TRMS         TRMS           Automatic AC/DC detection         •         •           A         DC         •         •           AC+DC         •         •         •           V         DC         •         •         •           AC+DC         •         •         •         •           Hz         •         •         •         •	
Automatic AC/DC detection  AC  AC  AC  AC+DC  AC+DC  AC+DC  AC+DC  AC+DC  Hz  AC  AC+DC	
AC	;
A DC	
AC+DC  AC  DC  AC+DC  Hz  AC  • • • • • • • • • • • • • • • • •	
V         DC         •	
V         DC         •         •         •           AC+DC         •         •         •	
AC+DC • • • • • • • • • • • • • • • • • • •	
Hz • • •	
Resistance/audible continuity	
T° (°C/°F) • •	
Adapter function •	
2-wire phase rotation •	
W, var, VA, PF	
THDf / THDr	
Min / Max • • • •	
Peak+ / Peak-	
True InRush • • •	
ΔREL • •	



Complete display F200 Series models









**IP 54** 

The Low-Voltage, medium-power F400 Series is used in the LV electricity generation and distribution sectors, industry, railways, etc. It is also suitable for lift/elevator technicians and other lifting or transport equipment specialists.

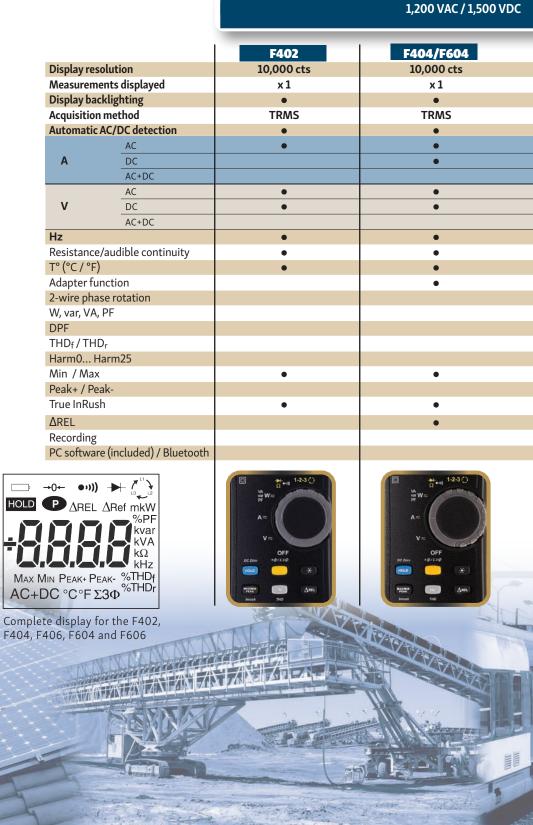
Maintenance, in spection, monitoring, trouble shooting and connection are the main applications of the clamps

in this Series.

1500 V CAT N 1500 V CAT N

1000 A ~ 1500 A ~

Ω •••• 1-2-3 ()



### **F600 SERIES**

 Ø Clamping diameter
 60 mm

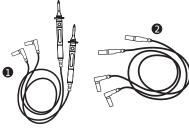
 Currents
 2000 Aac or AC+DC 3000 ADC

The F600 Series is dedicated to the high-power LV markets, such as the distribution of electrical energy, the chemical and petrochemical industries, metallurgy, transport, etc.

Applications: maintenance, inspection, monitoring, troubleshooting, sizing, connection, etc.



	F200 SERIES			F400 SERIES			F600 SERIES			
Model	F201	F203	F205	F402	F404	F406	F407	F604	F606	F607
Ø Clamping diameter		34 mm			4	8 mm			60 mm	
Display	LCD Backlit LCD			Bac	klit LCD			Backlit LCD		
Resolution	6,000 counts			10,00	00 counts			10,000 counts		
Number of values displayed	1			1		3		1	3	
Type of acquisition	TRMS TRMS TRMS [AC] [AC]/DC [AC, AC+DC]/DC		TRMS [AC]	TRMS [AC]/DC		MS +DC]/DC	TRMS TRMS [AC]/DC [AC, AC+DC]/DC			
Autorange		Yes				Yes		Yes		
Automatic AC / DC detection	-					Yes		Yes		
A AC		0.25 to 600 A (900 A peak)		0.25 A to 1,000 A (1,500 A peak)			0.25 A to 2,000 A (3,000 A peak)			
A DC	-	0.25	A to 900 A	- 0.25 A to 1,500 A		0.25 A to 3,000 A				
A AC+DC			0.25 A to 600 A (900 A peak)	0.25 A to 1,000 A (1,500 A peak)		0.25 A to 2000 A (3,000 A peak)				
Best accuracy		1% of reading + 3	counts		1% of read	ling + 3 counts		1% of reading + 3 counts		
VAC	0	0.15 V to 1,000 V (1,400 V peak)				0.15 V to 1,000 V (1,400 V peak)	0.15 V to 1.200 V (1.700 V posk) 0.15 V to 1,0		0.15 V to 1,000 V (1,400 V peak)	
V DC		0.15 V to 1,40	0 V		0.15 V to 1,700 V	/	0.15 V to 1,000 V	0 V to	1,700 V	0.15 V to 1,000 V
V AC+DC		0.15 V to 1,000 V		- 0.15 V to 1,200 V		0.15 V to 1,000 V		0.1E.V.+o.1.200.V	0.1E.V.+o.1.000.V	
		(1,400 V peak)			*** **		0.10 V tO 1,000 V			· ·
Accuracy	1% of reading + 3 counts					ling + 3 counts		1% of reading + 3 counts		
Hz		Current: 5.0 Hz to	,			Hz to 2,000 Hz			Current: 5.0 Hz to 1,000 H	
	Voltage: 5.0 Hz to 20.00 kHz				Hz to 20.00 kHz		Voltage: 5.0 Hz to 20.00 kHz			
Ohm	0.1 Ω to 59.99 kΩ			0.1 Ω to 99.99 kΩ			0.1 Ω to 99.99 kΩ			
Open-circuit voltage						3.6 V		≤ 3.6 V		
Measurement current Audible continuity			≤ 550 μA Yes			≤ 550 μA Yes				
Continuity threshold	Yes Adjustable from 1 to 599 Ω		٨٨	justable from 1 to		40 Ω	Adjustable from 1 to 999 $\Omega$ 40 $\Omega$		40.0	
Diode test (semiconductor function)			Au	Yes	777 52	40.52	Adjustable from 1 to 999 t2 40 t2 -		40 12	
,	°C:-60.01	Yes °C: -60.0 to +1,000.0°C		°C60.0+	o +1,000.0°C	<u> </u>		°C: -60.0 to +1,000.0°C		
Temperature (K type)		to +1,832 °F	-		to +1,832 °F			°F: -76.0 to +1,832 °F		
Single-phase and total three-phase power values	- Yes			-	Yes		- Yes		es	
Active power values			1 W to 600 kW			1 W to 1,200 kW	1 W to 1,000 kW		1 W to 2,400 kW	1 W to 2,000 kW
Reactive power values			1 var to 600 kvar			1 var to 1,200 kvar	1 var to 1,000 kvar		1 var to 2,400 kvar	1 var to 2,000 kvar
Apparent power values			1 VA to 600 kVA			1 VA to 1200 kVA		1 VA to 2,400 kVA	1 VA to 2,000 kVA	1 VA to 2 000 kVA
FP / DPF		-	Yes / No		-	Yes / No	Yes / Yes	-	Yes / No	Yes / Yes
Harmonic analyses		-	Yes		-	Yes	Yes	-	Yes	Yes
THD <sub>f</sub> / THD		-	-/-		-	Yes / Yes	Yes / Yes	-	Yes / Yes	Yes / Yes
Frequential analysis		-	-		-	-	25th order	-	-	25th order
Phase rotation (2-wire method)		-	Yes		-	Yes	-	-	Yes	-
Function										
True InRush (measurement of overcurrents)		Yes		Yes				Yes		
Motor startup		Yes			Yes			Yes		
Load evolution		Yes				Yes		Yes		
Hold	Yes		Yes			Yes				
Min / Max	Yes		Yes - Yes			Yes Yes				
Peak+ / Peak-		- I ,	Yes		-   V		I	- V		I
RELativ ΔX / ΔX/X (%) Automatic Power Off	- Yes / Yes		- Yes / Yes -		Yes / Yes		-			
Data recording	Yes		Yes - Yes		Yes -		Yes			
Communication interface				<del> </del>			Bluetooth			Bluetooth
Ingress protection			-   Bluetooth			- Bluetooth				
Electrical safety as per IEC 61010		600V CAT I	V				1000V CAT IV / 1500V CAT III 1000V CAT IV			
Power supply		1 x 9 V LF22 ba		1000V CAT IV / 1500V CAT III 1000V CAT IV 4 x 1.5 V AA batteries						
				-				4 x 1.5 V AA batteries		
Dimensions & weight		78 x 222 x 42 mm / 340 g		92 x 272 x 41 mm / 600 g			111 x 296 x 41 mm / 640 g			



IO ORDER
<sup>2</sup> 203 P01120923
<sup>2</sup> 205 P01120925
7404P01120944
<sup>-</sup> 406P01120946
-407 P01120947
F604P01120964
F606P01120966
CO7 DO11200C7


















F201 P01120921
F203 P01120923
F205 P01120925
F402P01120942
F404P01120944
F406P01120946
F407P01120947
F604P01120964
F606P01120966
F607 P01120967



	F201 F203	F402 F404 F604	F205 F406 F606	F407 F607
0	x1			
0		x 1	x 1	x 1
8		x 1	x 1	x 1
4			x 1	x 2
6	x1	x 1		
6	x1	x 1	x 1	x 1
7	x1	x 1	x 1	x 1

+ Quick Start Guide and User's Manual on CD Rom (5 languages)



### FRANCE **Chauvin Arnoux**

12-16 rue Sarah Bernhardt 92600 Asnières-sur-Seine Tél.: +33 1 44 85 44 85 Fax: +33 1 46 27 73 89 info@chauvin-arnoux.fr www.chauvin-arnoux.fr

#### UNITED KINGDOM **Chauvin Arnoux Ltd**

Unit 1 Nelson Ct, Flagship Sq, Shaw Cross Business Pk Dewsbury, West Yorkshire - WF12 7TH Tel: +44 1924 460 494 Fax: +44 1924 455 328 info@chauvin-arnoux.co.uk www.chauvin-arnoux.com

#### Middle East **Chauvin Arnoux Middle East**

P.O. BOX 60-154 1241 2020 JAL EL DIB - LEBANON Tel: +961 1 890 425 Fax: +961 1 890 424 camie@chauvin-arnoux.com www.chauvin-arnoux.com





